#### CENTURY Textiles and Industries Limited

REGD. OFFICE : "CENTURY BHAVAN", DR. ANNIE BESANT ROAD, WORLI, MUMBAI-400 030. INDIA. TEL.:+91-22-2495 7000 FAX:+91-22-2430 9491,+91-22-2436 1980 E-Mail:ctil.ho@birlacentury.com Website: www.centurytextind.com CIN-L17120MH1897PLC000163

#### OUR REF. :

SH/XII/2021

20<sup>th</sup> January, 2022

Corporate Relationship Department BSE Limited 1<sup>st</sup> Floor, Phiroze Jeejebhoy Towers Dalal Street, Fort, Mumbai-400 001 Scrip Code: 500040 Listing Department National Stock Exchange of India Limited Exchange Plaza, 5<sup>th</sup> floor, Bandra-Kurla Complex Bandra (East), Mumbai-400 051. Scrip Code: CENTURYTEX

Dear Sir/ Madam,

## Sub: Earnings Presentation of Century Textiles and Industries Limited ('the Company')

Ref: Regulation 30 of Securities and Exchange Board of India (Listing Obligations & Disclosure Requirements) Regulations, 2015 ('Listing Regulations')

As informed in our earlier letter dated 17<sup>th</sup> January, 2022, regarding earnings call to be held on Thursday, 20<sup>th</sup> January, 2022 to discuss Q3- FY22 earnings.

In connection to the above, enclosed herewith the Earnings Presentation for Q3-FY2021-22.

This for your information and record.

Thanking you


Yours faithfully

#### For CENTURY TEXTILES AND INDUSTRIES LIMITED

ATUL K. KEDIA Company Secretary

Encl: as above





## Earnings Presentation – Q3 FY22

## <sup>2</sup> TABLE OF CONTENTS

दित्तत   । ॥	Summary
	Real Estate
	Pulp and Paper
	Textiles
	Financials

## <sup>3</sup> Q3 FY22 KEY OPERATIONAL HIGHLIGHTS

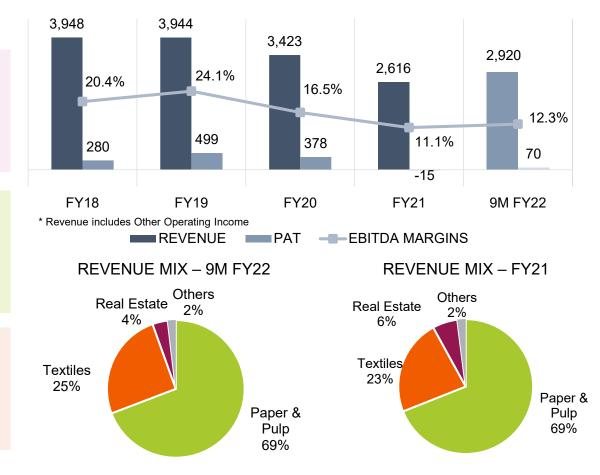
- Capacity utilization for both the manufacturing businesses seen a substantial improvement in Q3 FY22 compared with same quarter last year.
- A major milestone attained as we received all approvals for our flagship project Birla Niyaara at Century Mills, Worli and have now commenced pre-launch market outreach activities.
- Third wave of the Covid-19 pandemic could result in short term disruptions, however, the lessons learnt during the preceding waves will keep us in good stead.

## **Excellent Quarter in terms of Operational Efficiencies and Turnover**

RRR 111

## COMPANY OVERVIEW

- Incorporated in 1897, Century Textiles and Industries Limited (CTIL) has evolved from a single unit textile mill into a diversified conglomerate under the visionary leadership of Mr. B. K. Birla.
- The company's 123-years-old legacy is built on a steadfast commitment to the development of the nation with an unwavering focus on quality and innovation, combined with agility and customer centricity, Century is in a good stead to capitalise on market opportunities.



#### REVENUE\* & PAT (RS. IN CRORES) EBITDA MARGIN (%)

#### FY20 BUSINESS MIX (CONSOLIDATED)



**Birla Estates** – with an aim to deliver exceptional and premium home and office spaces, the company marked its entry into the realty sector in 2016.



**Century Paper & Pulp** – is a producer of excellent quality writing and printing paper, and a leading manufacturer of tissue and board, as well as Rayon Grade Pulp products.



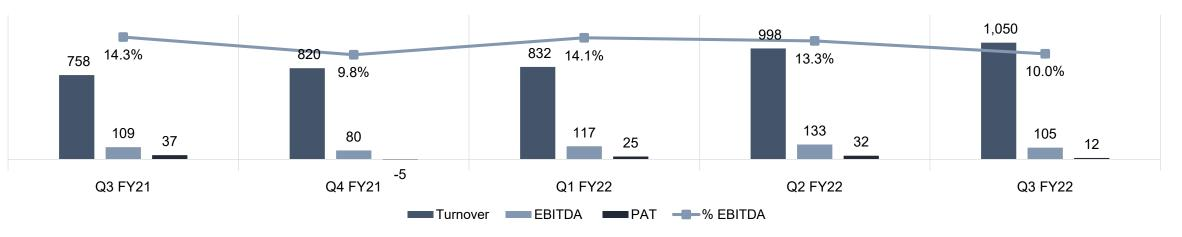
**Birla Century** - Produces a wide range of customised premium textiles which have applications in personal apparel and household linen.

द्र द्र त

## **5** QUARTERLY CONSOLIDATED PERFORMANCE AT A GLANCE



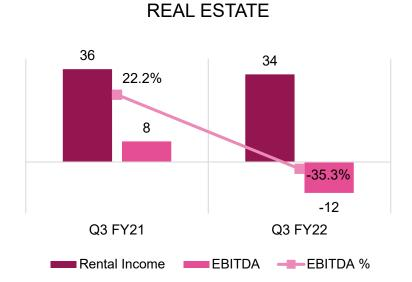
TTM QUARTERLY PERFORMANCE

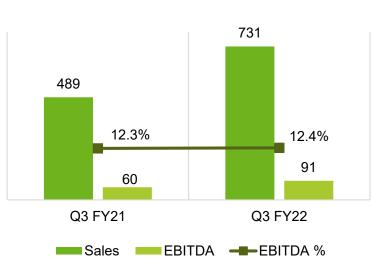


Total Net Debt Outstanding is ~Rs. 1,280 Cr. as on 31st December, 2021

## **6 QUARTERLY SEGMENT WISE CONSOLIDATED PERFORMANCE**

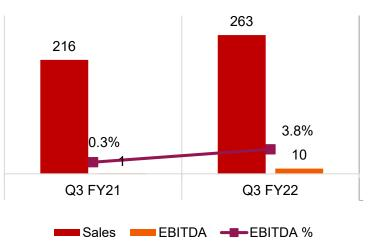
(RS. IN CRORES)



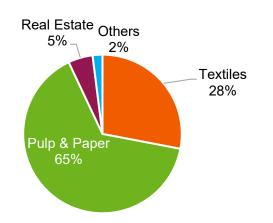


PAPER AND PULP

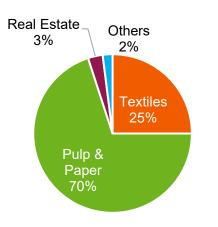
#### TEXTILES



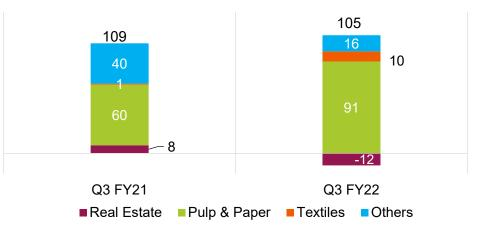
**REVENUE PIE : Q3 FY21** 



REVENUE PIE : Q3 FY22

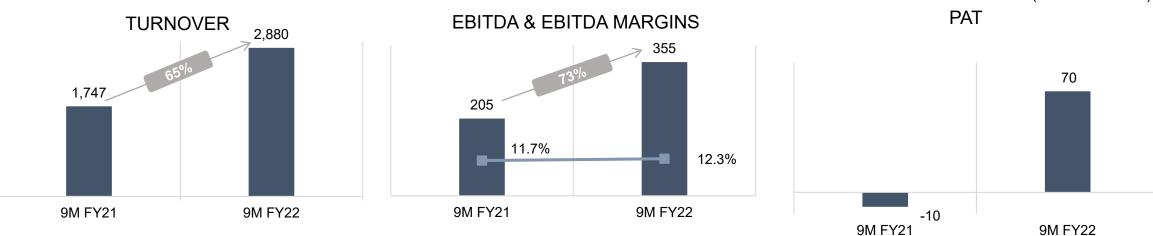


EBITDA BREAKUP - YoY

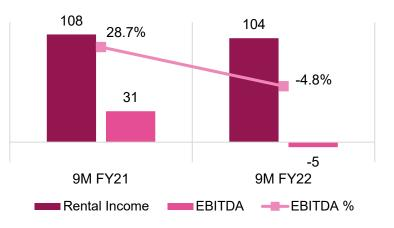


RRR 11 11

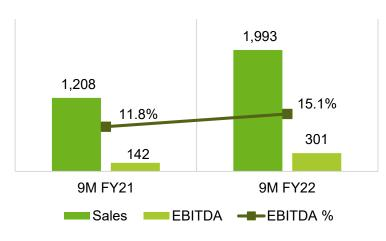
## 7 YTD CONSOLIDATED PERFORMANCE



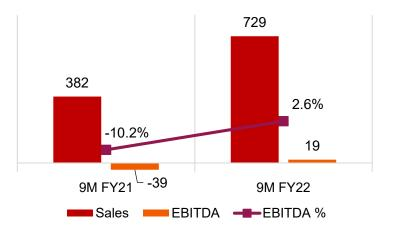




PAPER AND PULP



TEXTILES





# **Real Estate**

Over 64 lakh sq. ft. under construction across 5 projects

## **EXECUTIVE SUMMARY - REAL ESTATE**

**Real Estate** 

9

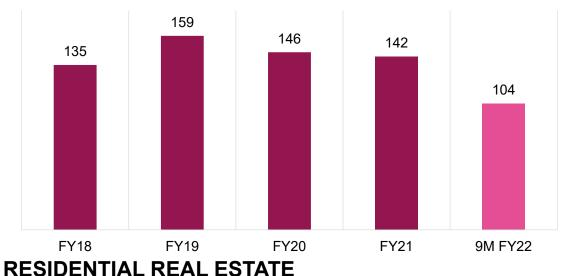
- aper
- Pulp & Paper
- ے ا
- Textiles

,~∕⊖

- The B. K. Birla Group forayed into the real estate sector in 2016 under the brand name 'Birla Estates'.
- The company is focused on developing land parcels owned by the Group, as well as growing the business with joint development agreements and strategic tie-ups across major cities in India.
- Furthering the Birla legacy of trust, excellence and leadership, the company aims to combine technology, innovation and sustainability to deliver premium real estate projects across commercial and residential segments.
- The vision is to transform the perception of the Indian real estate sector by delivering an exceptional experience and creating value; at every level, for every stakeholder.
  - To start with, the company plans to focus on 4 markets MMR, Bengaluru, NCR & Pune.

#### COMMERCIAL REAL ESTATE

- BIRLA AURORA Birla Aurora is a 2.6 lakh square feet leasable property with distinctively refreshing architecture owing to an unconventional elliptical design. Birla Aurora houses some of the leading brands like General Atlantic, Siemens Ltd. and many more.
- **BIRLA CENTURION** Birla Centurion is a 3.5 lakh square feet leasable property in a highly sought after business location with splendid architecture that inspires creativity. The sophisticated design incorporates minimalistic yet contemporary trends. Brands like Vodafone Idea, CoWrks, Hindalco Industries & Woori Bank have offices in this property.



- **BIRLA VANYA** Birla Estates launched its first residential project in FY 20 in Kalyan Maharashtra and till date over 74% of the total launched inventories is sold comprising of phase 1 & 2.
- BIRLA ALOKYA The duplex homes project in Bengaluru has witnessed robust sales performance and till date 76% inventory is sold out in the project.
- BIRLA NAVYA Birla Navya, a township project at Gurugram has witnessed staller performance wherein 98% inventory is sold of lauched units which is more than INR 609 Crs. of booking value.
- BIRLA Tisya Birla Tisya, a twin multi-storey towers residential project at Magadi Road, Bengaluru is new addition in the list. The project is launched during the quarter and seen strong sales response with over 50% inventory sold in 4 days of launch.



REVENUE (RS. IN CRORES)

## STEP TOWARDS MORE FOCUS ON GROWING BUSINESS

**Encash on:** 

families





The Birla Brand

experience



• Valuable portfolio of premium land parcels

Dynamic team with extensive real estate

· Robust project pipeline of owned and joint

Strong sales and execution capability

development land parcels

# Opportunities

Rapid urbanization and nuclearization of

Rising per capita income in the long term

· Government thrust on Housing for All

Rapid shift to becoming a professional

• Strong governance standards driven by

**RERA and GST implementation** 

and organised business

#### Strong focus on:

Maintaining a capital efficient, asset light model

**Strong Vision &** 

**Strategy** 

- Delivering an exceptional experience and creating value for stakeholders
- Residential development, opportunistic approach to commercial
- Premium / mid-income residential segment
- Mumbai, NCR, Bengaluru & Pune Markets



## 11 Q3 FY22 KEY OPERATIONAL HIGHLIGHTS – REAL ESTATE





- Launched 'Birla Tisya' in Bengaluru with a strong market response. Sold units worth
   > Rs. 250 Crs in 4 days.
- Received key approvals Commencement Certificate & RERA approvals for our flagship, Birla Niyaara project at Century Mills, Worli.
- Kicked off the launch campaign for Birla Niyaara with an exclusive red-carpet event and a unique & innovative show with 300 drones lighting up the night sky.
- Birla Estates awarded 'Iconic Real Estate
  Brand of the Year' at TIMES Real Estate
  Conclave Awards 2021 & 'Best Brands 2021'
  at The Economic Times Best Brands Awards
  2021. Birla Niyaara was also awarded the
  'Iconic Residential Project of the Year' and
  'Iconic Residential Project Launch Campaign'.

Pulp & Paper

<u></u>

12

## MARKET OUTLOOK – REAL ESTATE

- BIRLA ESTATES
- Increasing demand was backed by robust momentum in manufacturing and services sectors. Improved hiring in companies, positive market sentiments due to festive season and continued record-low home loan rates led to the highest quarterly residential sales numbers in the top 7 cities since 2015.
- A strong Q3 FY 22 clearly indicates that the real estate market is enroute to recovery and a long term upcycle.
- Third wave of the Covid-19 pandemic could result in short term disruptions due to Labour shortages at sites.
- Demand fundamentals remain robust and would reinforce the idea of 'self-owned home being the centre point of our lives'.
- The **Birla Brand** and the well-established digital channels will ensure our continued steady performance over the coming quarters.

Textiles



## 13 GEOGRAPHICAL PRESENCE

**Real Estate** 

Pulp & Paper

<u></u>

Textiles

Financials

ۍ لله ا





#### SUMMARY OF PRODUCT PORTFOLIO 14



#### COMMERCIAL

ate	COMMERCIAL				
Est	Name of the Project	Location	Area (Lakh sq. ft)	No. of Storeys	Annual Leasing Revenues
eal	Birla Aurora	Worli	2.6	22	Approx Bo 125 Cr
R	Birla Centurion	VVOIII	3.5	12	Approx. Rs. 125 Cr

#### RESIDENTIAL

	REOIDENT								
p & Paper	Project Name	Location	Area (acres)	Saleable Area (lakh sq. ft)	Revenue Potential (Rs. In Cr)	Cumulative Booking Value (Rs. In Cr)	Project Type	Classification	Status
Pulp	Birla Vanya	Kalyan, Maharashtra	22	Total 13.2 Phase I&II – 9.9	1,134	501	Residential – 1 BHK, 2 BHK, 3 BHK & 4 BHK	Own	Super structure under construction
Textiles	Birla Alokya	Whitefield, Bengaluru	8	5.5	390	278	Duplex homes with 3 BHK and 4 BHK spread across 2 floors	Own	Super structure under construction
	Birla Navya (IF) + GH *	Golf Course Extention, Gurugram, NCR	65	Total 36.5 Phase I – 5.7	4,415	609	Residential – 2 BHK, 3 BHK & 4 BHK	JV	Launched- Phase I
Incials	Birla Niyaara	Worli, Mumbai	14.2	Residential Phase I – 24	Res. – 10,000+	-	Residential – 2 BHK, 3 BHK, 4 BHK, large apartments and Penthouse	Own	Shore piling and excavation in progress
Financ	Birla Tisya	Magadi Road, Bengaluru	4.8	6.5	622	286	Residential – 2 BHK, 3 BHK & 4 BHK	JV	Excavation work is in progress



\* Currently Framework agreement is signed for group housing with revenue potential of Rs 2,150 Cr

## 15 RESIDENTIAL & COMMERCIAL SALES HIGHLIGHTS



Particulars	UOM	Q3 FY22	Q3 FY21	% chg YoY	Q2 FY22	% chg QoQ	9M FY22	9M FY21	% chg YoY
Commercial									
Leasing Income	Rs. Cr.	29	32	-8.0%	31	-4.9%	91	95	-3.8%
Average Rent Realisation (BA&BC)	Rs./sq.ft.	149	164	-9.4%	158	-5.8%	154	161	-4.39
Residential									
Booking Value	Rs. Cr.	344	159	116.2%	200	71.9%	589	287	104.99
Collection	Rs. Cr.	69	31	123.1%	76	-10.0%	193	63	206.99



#### BIRLA VANYA, KALYAN – PROJECT UPDATE (LAUNCHED – Q1 FY20) 16







ъ Дужу П



Location	Shahad, Kalyan
Area	22 acres
Saleable Area	13.2 lakh sq. ft. Phase 1 and 2  – 9.9 lakh sq. ft. launched
Revenue Potential	Rs. 1,134 Crs
Product Type	Residential – 1 BHK, 2 BHK, 3 BHK & 4 BHK
Cumulative Sales	Achieved Booking Value of Rs. 501 Crs
Construction	Construction of super structure in full swing

BIRLA ALOKYA, BENGALURU (Outright) - PROJECT UPDATE (LAUNCHED - Q3 FY20) 🕖 17

# Ē Pulp & Paper

<del>ر</del>



Location	Soukya Road, Bengaluru
Area	8.1 acres
Saleable Area	5.47 lakh sq. ft.
Revenue Potential	Rs. 390 Crs
Product Type	Residential – 3-Bed and 4-Bed Villaments
Cumulative Sales	Achieved Booking Value of Rs. 277.7 Crs
Construction	Construction of structure in full swing

BIRLA ESTATES



#### BIRLA NAVYA, GURUGRAM (JV) – PROJECT UPDATE 18













Location	Sector 63 A, Gurugram, NCR
Area	65 acres
Saleable Area*	36.5 lakh sq. ft. Phase 1  – 5.7 lakh sq. ft. launched
Revenue Potential	Rs. 4,415 Crs *
Product Type	Residential – 2 BHK, 3 BHK & 4 BHK
Launch Year	October 2020
Cumulative Sales	Achieved Booking Value of Rs. 609.3 Crs
Construction	Sample flat completed. Foundation work in progress.

\* Includes Independent Floors and Group Housing

## <sup>19</sup> BIRLA TISYA, BENGALURU (JV) – PROJECT UPDATE





Location	Magadi Road, Bengaluru
Area	4.8 acres
Saleable Area*	6.5 lakh sq. ft.
Revenue Potential	Rs. 622 Crs
Product Type	Residential – 2 BHK, 3 BHK & 4 BHK
Launch Year	December 2021
Cumulative Sales	Achieved Booking Value of Rs. 286 Crs
Construction	Sample flat completed. Excavation work in progress.

🚽 Pulp &

کر اللہ

**Real Estate** 

Pulp & Paper

**F** 

Textiles

## ENVIRONMENT SOCIAL GOVERNANCE (ESG) - REAL ESTATE



#### ENVIRONMENT

- ESG Roadmap for Birla Estates Kicked off the Project
- BREEAM precertification for Worli Project documentation is in progress for certification
- Preventive measures to reduce air pollution impacts Initiated the air purification solutions
- Sustainable Construction Initiatives Construction & Demolition (C&D) Waste Utilization in concrete, Use of Ground Granulated Blast Furnace Slag (GGBS), Adopting Modular curing solution (MCS)
- Water saving solutions
  - STP recycled water for flushing, landscaping, road cleaning purposes.
  - Ultra low flow fixtures
  - Automated Irritation Systems
  - Rain waster Harvesting
  - Dishwasher for Premium Projects (Century Mills, Worli)
  - Condensate drain water recycling wherever feasible. (Provided in Gurgaon Project)

## 

#### SOCIAL

**Capability Building:** Campaigns on Several Safety topic likes – BBS, Construction Safety Mgt, P&M Operator, Fire & Road Safety









#### Governance - Robust compliances of all regulatory requirements

# Pulp & Paper

## Flag bearer in Paper Industry

CENTURY



## PULP & PAPER - EXECUTIVE SUMMARY

 Century Pulp and Paper (CPP) is a producer of excellent quality writing and printing paper, and a leading manufacturer of tissue and board, as well as Rayon Grade Pulp (RGP) products.

Board

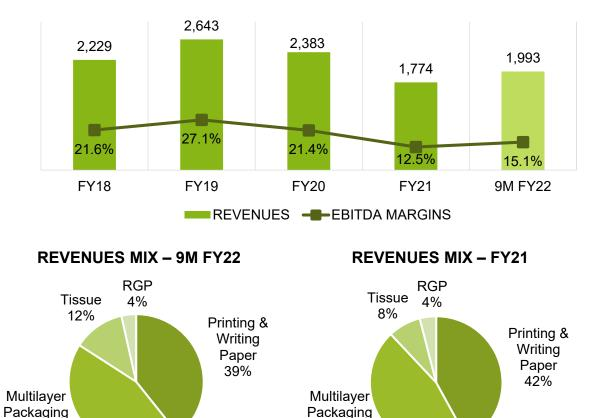
45%

• Established in 1984, with relentless focus on quality, the company manufactures international-grade products and is now a leading player in India's pulp and paper industry.

#### PRODUCT PORTFOLIO

- WRITING & PRINTING PAPER Century Pulp & Paper range of writing and printing paper is used to produce a wide range of stationery such as notebooks and envelopes. The current capacity for Paper stands at 550 ton per day
- MULTI LAYER PACKAGING BOARD With a capacity of 500 ton per day, the company manufactures packaging boards with applications in e-commerce, food, FMCG and pharma industries
- TISSUE Set up in 2009 & 2021, Century is the largest and most advanced manufacturer of Jumbo Soft Tissue Paper Rolls in India. Further product diversification include Facial Tissue, Towel Grade Tissue, Napkin Tissue and Toilet Tissue with a total capacity of 200 ton per day.
- RAYON GRADE PULP Rayon Grade Pulp is a highly purified form of cellulose made from wood and used in a wide variety of consumer applications including Viscose Staple Fiber, Viscose Filament Yarn and cellophane papers. The total capacity stands around 100 tons per day.

#### TURNOVER (RS. IN CRORES) & EBITDA MARGINS (%)



Board

46%

22



## <sup>23</sup> STEP TOWARDS MORE FOCUS ON GROWING BUSINESS

Encash on:

Indonesia



ξ

Leveraging:

single location

Strengths

# Opportunities

Growth in tissue paper demand due to

India's per capita paper consumption

developing economies like China &

awareness towards hygiene & sanitation

being one of the lowest compared to other

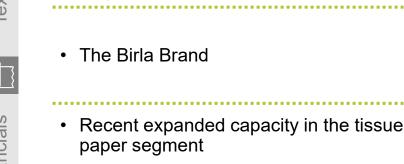


• Cash Conservation and asset light model

**Strong Vision &** 

Strategy

- Increasing dealer network and improving working capital management
- Innovation & increasing exposure to specialty products like tissue and packaging Board
- Sustainable wood procurement



 In-house power generation of up to 95% of the total requirement

India's only integrated Pulp & Paper mill

providing comprehensive solution from

- Higher spends by Government on education and rising literacy levels
- Increased demand for packaging board for e-commerce, FMCG, Pharma & FMCD

) مہر لیے

## 24 Q3 FY22 KEY OPERATIONAL HIGHLIGHTS – PULP & PAPER

<del>7</del>8

Textiles



- During the quarter, we had lifetime highest ever total production of 1,22,888 MT with an overall capacity utilization at 110%.
- Q3-FY22 saw a major impact on operational costs with a sharp increase in raw material prices wood, imported pulp, coal and chemicals.
- Thus, to balance out costs, CPP undertook multiple price increases in all the segments that had the most impact. All price increases have been absorbed in the market.
- Both copier and non-copier grade paper demand improved in Oct'21 due to opening up of schools and offices, peak festive season demand, and high online sales volume. But due to fear factor of Omicron negativity, post Diwali, there was a drop in demand.
- As against planned budget of planting 1 million trees in FY22, the company has achieved plantation of 1.5 million trees in the 9 months of FY22 itself and planning to reach 1.75 million by end of FY22.



consumption are facing slowdown.

- Post detection of Omicron variant, short-term market conditions for Paper & paper products' demand as well as its
- Writing and Printing Paper demand is facing slow down as Government has not yet cleared its guidelines on New Syllabus, as a result book publishing segment will continue to remain under pressure.
- Major tissue consumption centers are operational with restricted guidelines which may curtail tissue demand. However, due to Covid-19, people are more hygiene cautious which will push tissue demand in the long run.
- Board demand continues to expand with good order flow from Pharma, FMCG & Food sectors. Export demand also expected to remain good, especially in Middle East/ Africa.

#### **Demand in Board & Tissue segments continues to be robust**

•

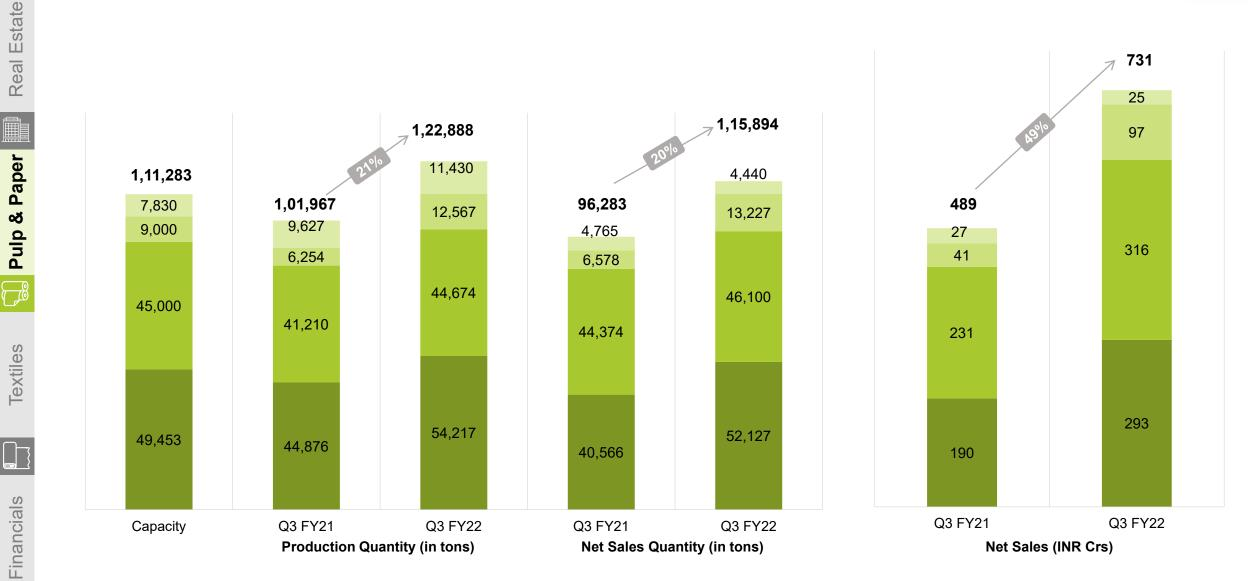
25

<del>B</del>

С М Ш

## Q3 FY22 PRODUCTION & SALES



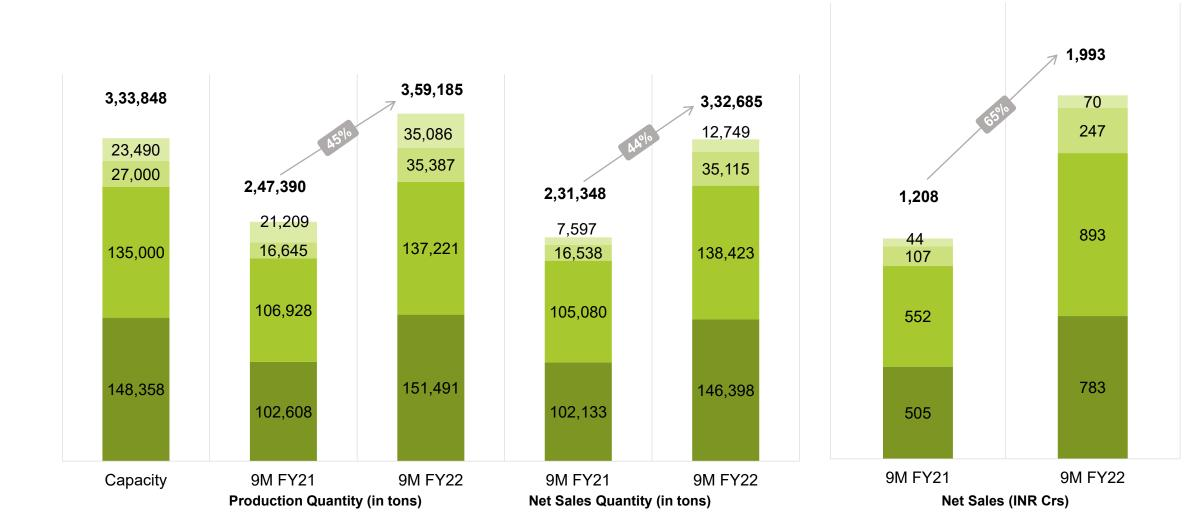


■ Paper ■ Multi Layer Board ■ Tissue Paper ■ Pulp

The Capacity Utilisation for Q3 FY22 was 110% as compared to 92% in Q3 FY21

## 9M FY22 PRODUCTION & SALES





Paper Multi Layer Board Tissue Paper Pulp

The Capacity Utilisation for 9M FY22 was 108% as compared to 74% in 9M FY21

27

Real Estate

Pulp & Paper

<del>C</del>B

Textiles

Financials

28 MACROS

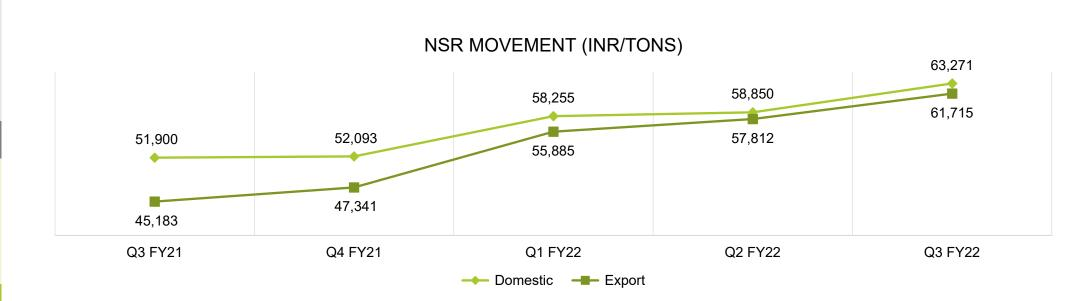
Real Estate

Pulp & Paper

<del>G</del>B

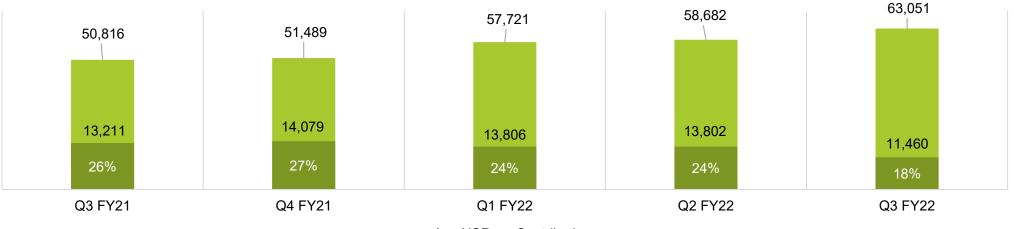
Textiles





Yoy	QoQ
22%	8%
YoY	QoQ
37%	7%

**OVERALL CONTRIBUTION** 



Avg NSR Contribution

## <sup>29</sup> ENVIRONMENT SOCIAL GOVERNANCE (ESG) – PULP & PAPER





- CPP has embarked on a program to use wood bark, earlier discarded, as fuel in Boilers after being fed to chipper as shown above.
- 1,278 MT of wood bark was used as fuel in boilers, which resulted in saving of approximately 543 MT of coal during Q3 FY22.
- Repairing, water proofing & painting work done at Govt. Girls High School, Lalkuan & Adarsh Inter College, Bindukhatta Distt. Nainital. Beneficiaries ~525
- 25 no. toilets constructed at Bindukhatta for poor people & 1 toilet block at Govt. Girls School, Baddi. Beneficiaries ~1500.
- Development of Ambedkar park at Sanjay Nagar, Bindukhatta. Beneficiaries ~10,000.

#### Robust compliances of all regulatory requirements

Estate

Real

Pulp & Paper

Textiles

Financials



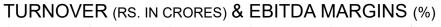
## World's 2<sup>nd</sup> and India's 1<sup>st</sup> LEED V4 certified textile mfg co.

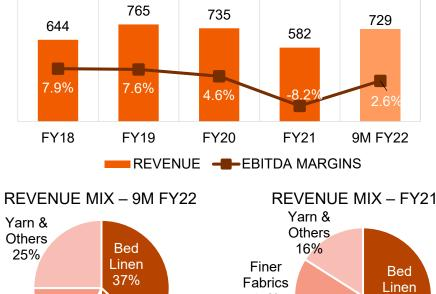
#### EXECUTIVE SUMMARY – CENTURY TEXTILES 31

- Century Textiles and Industries Limited (CTIL), was incorporated in Mumbai, India, in 1897. A state-of-the-art, vertically integrated plant, Birla Century (A Division of CTIL) was set up at Jhagadia, Bharuch, Gujarat, in the year 2008, using the best modern machinery to produce a wide range of premium textiles.
- The company's USP is the customisation it offers clients in terms of the weave, design and texture of products. It has an extensive network of distributors and dealers in India and we also sell our exclusive range of home-textiles and other products in the global market.
- The focus is on manufacturing products of excellent and consistent quality; adding value by offering a variety of weaves, designs, and finishes; innovating continuously to create new products; and satisfying our customers with our excellent service and timely delivery.

#### PRODUCT PORTFOLIO

- **SHIRTINGS** Manufactures premium range elite shirting in elegant designs, weaves and colours in the range of Ne 40 to Ne 150 in singles and Ne 2/80 to Ne 2/200 in 2 plys.
- **BOTTOM WEIGHT** As one of the leading bottom-weight fabric manufacturers in India, the company manufactures luxury bottom weights in the range of Ne 10 to Ne 4/100 and is available in whites, solids, prints, and varn dyed with special weaves and designs.
- FINER FABRICS The Birla Century range of Finer Fabrics i.e. dress materials are available in a variety of contemporary designs, weaves and colours. Poplin, cambric, lawn, twill, satin, mull, voile, dobby and slub dress materials are manufactured at the technologically-advanced factory in the range from Ne 40 to Ne 150 in singles and doubles.
- **BED LINEN** Premium quality household linen from Birla Century includes a wide range of elegantly tailored sheets, and bed and bath coordinate pieces. Suited perfectly for domestic as well as international markets, the 100% cotton products are available in varied styles and designs in the range of 180 TC to 2000 TC.





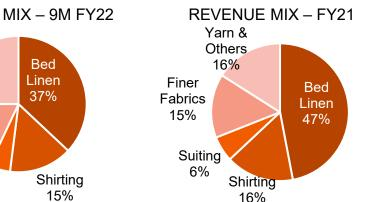
Finer

Fabrics

18%

Suiting

5%



#### STEP TOWARDS MORE FOCUS ON GROWING BUSINESS 32

Paper య Pulp

- Financials

- State-of-the-Art Vertically Integrated Plant (Fibre to Finishing)
  - Birla Century Brand
  - Fine spinning up to count 200 ne

**Strengths** 

- Legacy of Textile for more than 100 years
- STEP Certification 1st fabric manufacturing company in India to receive this for sustainability

 US-China trade war has increased demand of Indian products in USA

**Growth Drivers** 

- RCEP (Regional Comprehensive) Economic Partnership) non signing at present helps India's domestic market
- Go-green & zero discharge at Bharuch unit, justifies parameters of global brand
- Opened LLC at USA to cater big brands, regional retailers, hospitality industries, etc.

- Increased penetration of organised retail, better demographics and rising income levels
- Abundant availability of raw material cotton
- Growing exports demand and direct catering to big brands in USA





#### Q3 FY22 KEY OPERATIONAL HIGHLIGHTS- TEXTILES 33





- Apparel demand was good in the domestic as well as international market in Q3-FY22. •
- China supply disruption affected certain products but with domestic marriage season, the demand picked up faster than expected.
- Bed linen segment is going through tough times in US; our main market; as the inflation touched 6.8% in US (highest since 1982), thereby leading to consumer shift towards non-essential items.
- Late rains delayed the cotton crop arrival resulting into unexpected rise in raw material prices. Also, steep price increase observed in coal, Power, Dyes and Chemicals, Container cost further put pressure on the product cost by about 45-50 %.

Pulp & Paper

Textiles



- With new normal, the major concern is raw material price inflation & 3<sup>rd</sup> wave of Covid.
- Stability of raw material prices is expected somewhere in February and accordingly the supply will get streamlined.
- Due to the current US sentiments towards China, Retailers have started looking at China +1 buying strategy which can be a good scope for Indian manufacturers like us.
- Stability of raw material prices is most important, and Market will have to absorb the price increases, expect stability by February 2022.



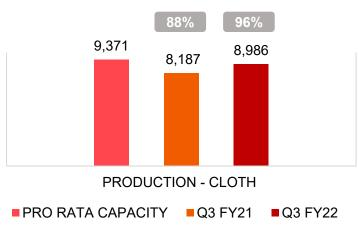
## MACROS – Q3 FY22



35

(000 MTRS)

(RS. PER/MTR)



QoQ

12%

41

Q3 FY22 Q3 FY21 Q2 FY22

ΥοΥ

42%

32

APPARELS

46

**CLOTH – CAPACITY UTILISATION** 

NET SALES REALISATIONS



■Q3 FY22 ■Q3 FY21 ■Q2 FY22

**INPUT PRICE – COTTON** 

FABRIC CONTRIBUTION

57

**BED LINEN** 

ΥοΥ

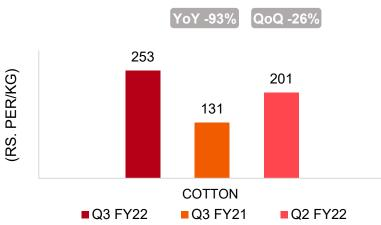
46%

83

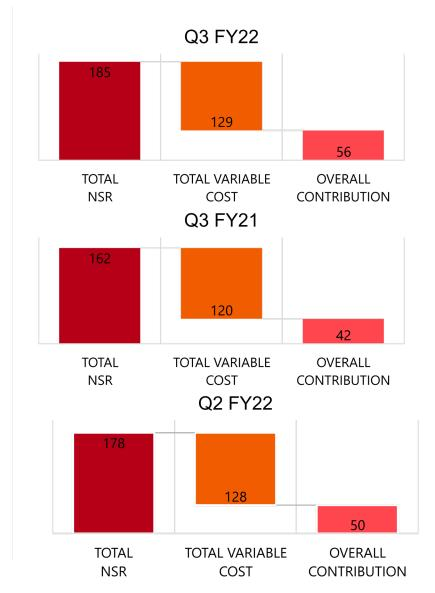
QoQ

23%

67



#### OVERALL CONTRIBUTION (RS. PER/MTR)



## SALES – Q3 FY22















NET SALES QUANTITY

7,534 29% 9,683

NET SALES

43° 0

Q3 FY22

151

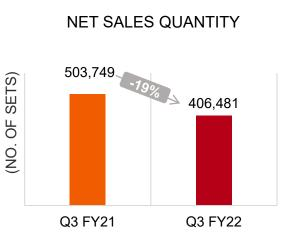
Q3 FY22

Q3 FY21

106 -

Q3 FY21





NET SALES

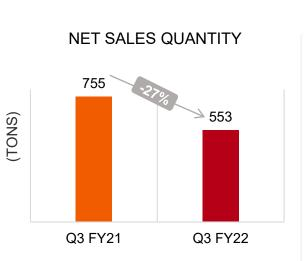
-6%

 $\rightarrow$  50

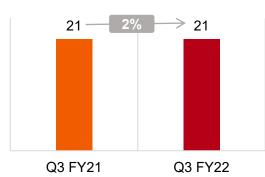
Q3 FY22

53

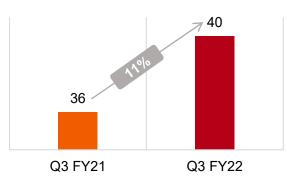
Q3 FY21



NET SALES







**YARN** 

**OTHERS** 

36

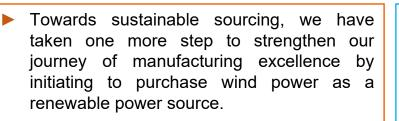
#### **ENVIRONMENT SOCIAL GOVERNANCE (ESG) - TEXTILES** 37





Textiles

ۍ لک الک



**ENVIRONMENT** 

- We have initiated to take 3 MW wind power per day from renewable power sources
- It will further help us in gradually decreasing carbon footprint.

SOCIAL



- Construction of Training Centre Building at VGTK, Sewa Rural Jhagadia.
- Key objective of this initiative is to set up a high-quality training center at Seva Rural to impart training & improving technical skill in tribal community of nearby villages.
- This activity will also help us in getting trained workforce for our present set up as well as for coming new factory.



GOVERNANCE



- We have successfully completed FSLM -Facility Social Labour Module of Higg Index with score of 72%.
- The Higg facility social & labour module (FSLM) measures the social impact of manufacturing across area such as wages, working hours, health and safety and employee treatment.
- This is the first time when FSLM score is verified by 3<sup>rd</sup> party auditing agency, Teks Tech to fulfil Brand requirement.



# Financial Summary

## QUARTERLY FINANCIAL PERFORMANCE

(RS. IN CRORES)

Darticularo	02 EV 24	Q2 FY 22	Q3 FY 22	Variance Q on Q		Variance Y on Y	
Particulars	Q3 FY 21		Actual	Amount	%	Amount	%
Continuing Operations							
Sales							
Textiles	216	261	263	2	1%	47	22%
Pulp & Paper	489	686	731	45	7%	242	<b>49</b> %
Real Estate	36	36	34	-2	-6%	-2	<b>-6</b> %
Others	17	15	22	7	43%	5	27%
Total Sales	758	998	1,050	52	5%	292	38%
EBITDA							
Textiles	1	7	10	3	43%	9	N
Pulp & Paper	60	114	91	-23	-20%	31	<b>52</b> %
Real Estate	8	0	-12	-12	NA	-20	N
Others	12	12	16	4	37%	4	37%
Interest income of income tax refund	28	-	-				
Total EBITDA	109	133	105	-28	-21%	-3	-3°
Less : Finance Cost	16	12	12	NA	-3%	4%	23%
PBDT	93	121	93	-28	-23%	1	10
Less : Depreciation	58	58	59	-1	-2%	-1	-2°
PBT	35	62	34	-28	-45%	-1	-10
Тах	-2	30	22	8	27%	-25	N
Net Profit after Tax	37	32	12	-20	<b>-62%</b>	-25	-67°
Discontinuing Operations	,						
Profit after Tax	-5	12	-				
Total Net Profit after Tax	31	44	12	-32	-72%	-19	-62°

39



## 40 HISTORICAL CONSOLIDATED FINANCIAL PERFORMANCE

(RS. IN CRORES)

Particulars	FY19	FY20	FY21	9M FY22	
Continuing Operations					
Sales					
Textiles	765	735	582	729	
Pulp & Paper	2,643	2,383	1,774	1,993	
Real Estate	159	146	142	104	
Others	66	67	69	54	
Total Sales	3,633	3,331	2,567	2,880	
EBITDA					
Textiles	58	34	-48	19	
Pulp & Paper	716	511	221	301	
Real Estate	232	4	31	-5	
Others	55	51	48	40	
Interest income of income tax refund			33		
Total EBITDA	1,061	600	285	355	
Less : Finance Cost	102	87	71	37	
PBDT	959	513	214	318	
Less : Depreciation	193	229	230	174	
PBT	766	284	-16	143	
Тах	266	-94	-1	73	
Net Profit after Tax	500	378	-15	70	
Discontinuing Operations					
Profit after Tax	-30	-17	-19	8	
Total Net Profit after Tax	470	361	-34	77	

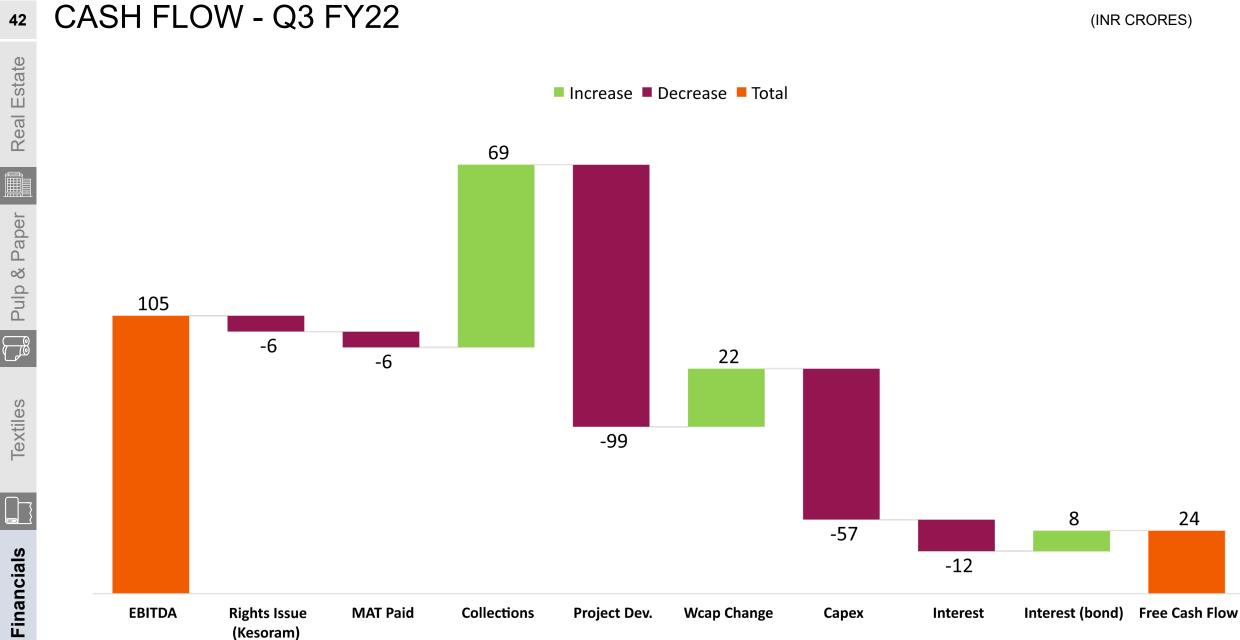
ст Д П

41 CASH FLOW – Q3 FY22

eal Estate

Real		Particulars	Textile	Rayon	Pulp & Paper	Birla Estates	Н.О.	Grand Total
		EBITDA	10	16	91	(12)		105
		MAT Paid					(6)	(6)
aper		Rights Issue of Kesoram Industries Limited					(6)	(6)
ন_ ∞ŏ		Collections - Real Estate				69		69
Pulp		Project Development cost - Real Estate				(99)		(99)
		Net Change in Working Capital	(3)	(13)	(5)	43		22
	A)	Operating Cash Flow	7	3	86	1	(12)	85
		Capital Expenditure	(2)	-	(50)	(5)	-	(57)
GS	B)	Investing Cash Flow	(2)	-	(50)	(5)	-	(57)
Textiles		Interest	(4)	(1)	(2)	(5)	-	(12)
F		Interest accrued on bond					8	8
	C)	Financing Cash Flow	(4)	(1)	(2)	(5)	8	(4)
	D)	Free Cash Flow (A+B+C)	1	2	34	(9)	(4)	24
Financials		Sources of Fund Required						
		Loan Taken / (Repaid)						(187)
nar		Bank Balance & Investment Reduced /(Increase)						163
μ		Net						(24)

(RS. IN CRORES)



с П П

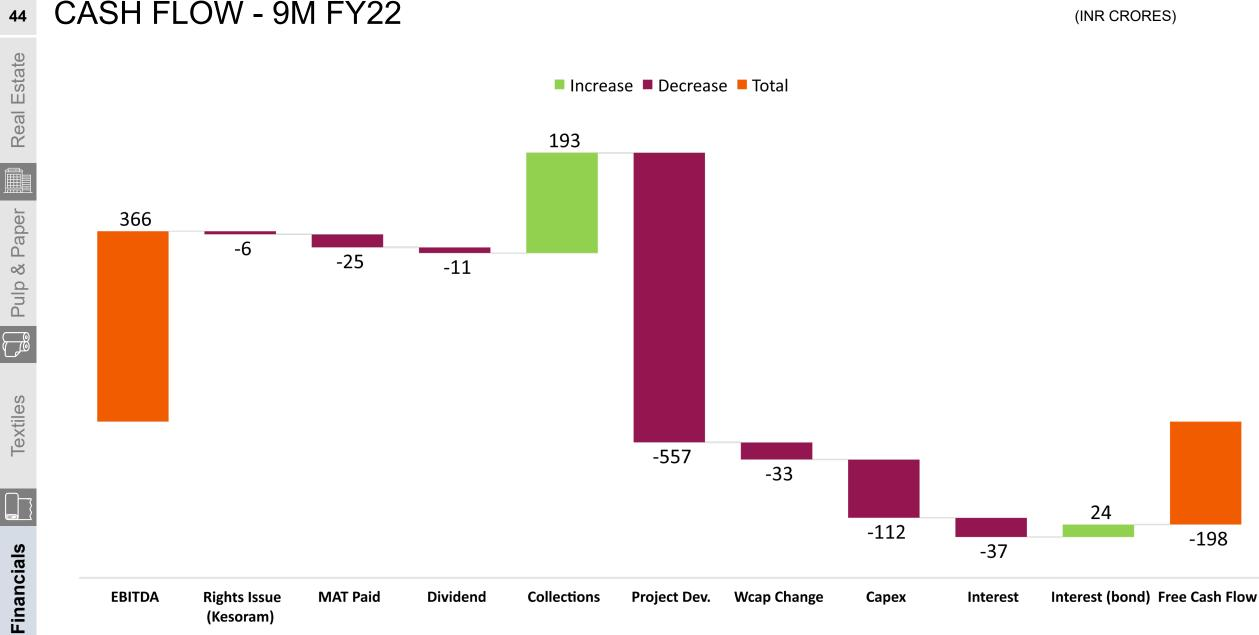
(RS. IN CRORES)

	Particulars	Textile	Rayon	Pulp & Paper	Birla Estates	Н.О.	Sub Total	Yarn & Denim	Grand Total
	EBITDA	19	40	301	(5)	-	355	11	366
	MAT Paid					(25)	(25)		(25)
	Rights Issue of Kesoram Industries Limited					(6)	(6)		(6)
	Dividend Paid (Including Tax)					(11)	(11)		(11)
	Collections - Real Estate				193		193		193
	Project Development cost - Real Estate				(557)		(557)		(557)
	Net Change in Working Capital	(30)	(38)	(30)	65	-	(33)	-	(33)
A)	Operating Cash Flow	(11)	2	271	(304)	(42)	(84)	11	(73)
	Capital Expenditure	(9)	-	(96)	(7)	-	(112)	-	(112)
B)	Investing Cash Flow	(9)	-	(96)	(7)	-	(112)	-	(112)
	Interest	(11)	(4)	(8)	(14)	-	(37)	-	(37)
	Interest accrued on bond					24	24		24
C)	Financing Cash Flow	(11)	(4)	(8)	(14)	24	(13)	-	(13)
D)	Free Cash Flow (A+B+C)	(31)	(2)	167	(325)	(18)	(209)	11	(198)
	Sources of Fund Required								
	Loan Taken / (Repaid)								255
	Bank Balance & Investment Reduced /(Increase)								(57)
	Net								198

Pulp & Paper

Textiles

Financials



с П П

## CASH FLOW - 9M FY22

(INR CRORES)

## 45 STATEMENT OF OUTSTANDING LOAN

Real Estate

Textiles

Financials

Particulars	O/s as on 30-06-2021	O/s as on 30-09-2021	O/s as on 31-12-2021	
Long Term Loans	526	578	525	
Average Rate of Interest	6.85%	6.69%	6.96%	
Short Term and Working Capital Loans	372	404	270	
Average Rate of Interest	3.60%	3.83%	3.94%	
NCD	400	400	400	
Average Rate of Interest	7.65%	7.65%	7.35%	
Total CTIL Loans	1,298	1,382	1,195	
Average Rate of Interest as on date	6.17%	6.13%	6.41%	
Standalone Loan Taken by Birla Estate Pvt.Ltd	64	85	85	
	7.20%	7.20%	7.20%	
Total Consolidated Loans	1,362	1,467	1,280	
Average Interest for Quarter	6.21%	6.19%	6.46%	

(INR CRORES)



Real Estate 1,280 @ 6.46% 1,467 @ 6.19% 1,362 @ 6.21% 64 BEPL- 7.20% BEPL- 7.20% BEPL- 7.20% Pulp & Paper 400 400 400 ■NCD- 7.65% ■NCD- 7.35% ■NCD- 7.65% <del>7</del>8 270 372 Textiles STL- 3.60% **STL-** 3.94% STL- 3.83% 525 526 578 LTL- 6.96% LTL- 6.85% LTL- 6.69% Financials Q1 FY22

Q2 FY22

Q3 FY22

#### **FINANCIAL PERFORMANCE** 47

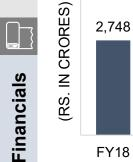
Real Estate

(RS. IN CRORES)









REVENUES (RS. IN CRORES)



NET WORTH (RS. IN CRORES)

3,612

FY20

3,294

FY19

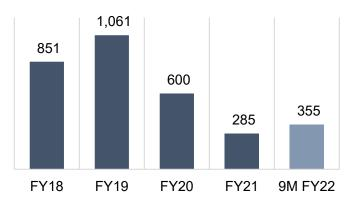
3,785

H1 FY22

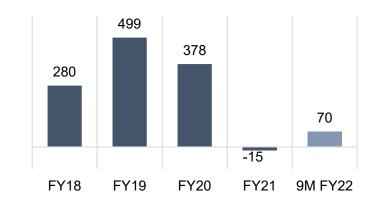
3,647

FY21

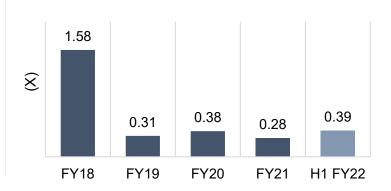
### EBITDA (RS. IN CRORES)



PAT (RS. IN CRORES)



NET DEBT TO EQUITY (X)



DIVIDEND PER SHARE (RS.)





#### **Century Textiles and Industries Limited**

No representation or warranty, express or implied, is made as to, and no reliance should be placed on, the fairness, accuracy, completeness or correctness of the information or opinions contained in this presentation. Such information and opinions are in all events not current after the date of this presentation. Certain statements made in this presentation may not be based on historical information or facts and may be "forward looking statements" based on the currently held beliefs and assumptions of the management of Century Textiles and Industries Limited, which are expressed in good faith and in their opinion reasonable, including those relating to the Company's general business plans and strategy, its future financial condition and growth prospects and future developments in its industry and its competitive and regulatory environment.

Forward-looking statements involve known and unknown risks, uncertainties and other factors, which may cause the actual results, financial condition, performance or achievements of the Company or industry results to differ materially from the results, financial condition, performance or achievements expressed or implied by such forward-looking statements, including future changes or developments in the Company's business, its competitive environment and political, economic, legal and social conditions. Further, past performance is not necessarily indicative of future results. Given these risks, uncertainties and other factors, viewers of this presentation are cautioned not to place undue reliance on these forward-looking statements. The Company disclaims any obligation to update these forward-looking statements to reflect future events or developments.

This presentation is for general information purposes only, without regard to any specific objectives, financial situations or informational needs of any particular person. This presentation does not constitute an offer or invitation to purchase or subscribe for any securities in any jurisdiction, including the United States. No part of it should form the basis of or be relied upon in connection with any investment decision or any contract or commitment to purchase or subscribe for any securities. None of our securities may be offered or sold in the United States, without registration under the U.S. Securities Act of 1933, as amended, or pursuant to an exemption from registration there from.

This presentation is confidential and may not be copied or disseminated, in whole or in part, and in any manner.

#### Valorem Advisors Disclaimer:

Valorem Advisors is an Independent Investor Relations Management Service company. This Presentation has been prepared by Valorem Advisors based on information and data which the Company considers reliable, but Valorem Advisors and the Company makes no representation or warranty, express or implied, whatsoever, and no reliance shall be placed on, the truth, accuracy, completeness, fairness and reasonableness of the contents of this Presentation. This Presentation may not be all inclusive and may not contain all of the information that you may consider material. Any liability in respect of the contents of, or any omission from, this Presentation is expressly excluded.

Valorem Advisors also hereby certifies that the directors or employees of Valorem Advisors do not own any stock in personal or company capacity of the Company under review.

#### For further details, please feel free to contact our Investor Relations Representatives:



Mr. Anuj Sonpal Valorem Advisors Tel: +91-22-4903 9500 Email: <u>century@valoremadvisors.com</u>



Bringing our century old legacy and expertise into all our businesses while focusing on sustainability, customer centricity, technology and innovation to be future ready

